


# CHROMA METER CS-200

Suitable for measurement of optical devices such as LCDs, PDPs, organic ELs, FEDs and LEDs.



# Performance Comparable to Many Spectroradiometers Ease of Use and Simplicity Equal to Tristimulus Meters

The technological innovation of displays such as FPDs and LCDs as well as LED products in recent years requires high-quality production, resulting in the need for accurate measuring instruments. The CS-200 is a new type of colorimeter achieving high accuracy while maintaining the simple operation of tristimulus-type colorimeters.

Three selectable angles of 1 , 0.2 , and 0.1 make it easy to measure large and very small objects in a wide measuring range from low luminance of 0.01 cd/m $^2$  to high luminance of 20,000,000 cd/m $^2$  (with a measuring angle of 0.1 ).

The CS-200 can be used for luminance and chromaticity measurement of various optical devices such as displays like LCDs, PDPs, organic ELs and FEDs, as well as light sources such as LEDs and lamps.

# Accurate measurement

Konica Minolta's newly-developed spectral fitting method enables luminance and chromaticity measurement of single colors in various displays with an accuracy comparable to many spectroradiometers.

## **New Auto Mode**

# Wide measuring range from low to high luminance

- The new Auto Mode adjusts the measurement speed according to the luminance of the measurement subject.
- Measurement is available from a low luminance of 0.01 cd/m<sup>2</sup> to a high luminance of 20,000,000 cd/m<sup>2</sup> (with a measuring angle of 0.1).
- Use of the spectral fitting method and precise analog circuitry achieves stable measurement even for low luminance.

# Compact and lightweight. Battery power is also possible.

The compact, lightweight and stylish body allows handheld operation. The CS-200 can be operated with either four AA batteries (battery indicator function provided) or a special AC adapter.



- Measurements can be synchronized with the display device by numerical input of the frequency.
- Selectable measurement speed (AUTO, LTD. AUTO, MANU, superFAST, FAST, SLOW and superSLOW)
- Large LCD display with backlight
- USB 1.1 communication
- Data storage: 101 measured values (9-letter ID assignment possible) and 20 reference values
- User calibration: 20 channels

# Selectable measuring angle

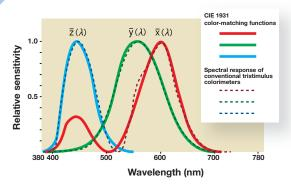
- While checking the actual subject, you can select the measuring angle easily according to the application (1, 0.2 and 0.1).
- The aperture mirror eliminates misalignment between the finder target and the actual measuring spot, ensuring accurate aiming.

# "Spectral fitting method" for accurate luminance & chromaticity measurement.

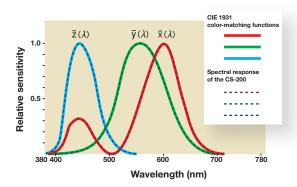
Konica Minolta's newly-developed spectral fitting method provides tristimulus values (XYZ = red, green, blue) with significantly higher accuracy than that of conventional tristimulus colorimeters. This is achieved by using the output from 40 sensors to calculate the spectral response corresponding to human eye sensitivity (CIE 1931 color-matching functions).

The CS-200 uses 40 sensors for sensitivity covering the entire visible region and multiplies each sensor output by appropriate coefficients. This adjusts the spectral response of the instrument to close to the CIE 1931 colormatching functions.

In addition to the 2 Standard Observer, the 10 Standard Observer (for object-color measurements) can also be selected, which is impossible with conventional tristimulus colorimeters.



CIE 1931 color-matching functions and spectral response of a conventional tristimulus colorimeter



CIE 1931 color-matching functions and spectral response of the CS-200

KONICA MINOLTA's Chroma Meter for accurate light-source measurement allows building of a color management network both internally and externally.

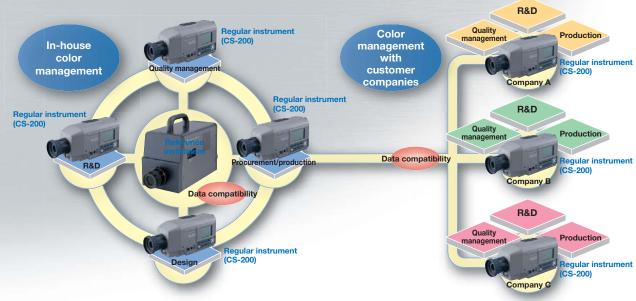
# In R&D and design departments

There is no need for calibration work to determine a value of each light source by using a reference spectroradiometer. For displays like LCDs or organic ELs in particular, user calibration for the reference panel using a spectroradiometer can be eliminated \*1.

\*1 If higher accuracy is required, user calibration can be used.

# In quality management and incoming inspection departments

Since individual errors are minimized compared to conventional tristimulus colorimeters, the inspection of various devices such as panels does not require individual error correction.





## 1 aperture

For measurement of general-size areas such as medium and large displays

- LCD, PDP, or EL display panels
- LCD panels of mobile phones or digital cameras
- Light sources such as lamps or fluorescenttube backlights
- Radar or other instrument panels in aircraft cockpits
- Large outdoor display screens





## 0.2 aperture

For measurement of small areas such as product LEDs

- Sub-display of mobile phones
- Car audio equipment
- Automobile instrument panels







# 0.1 aperture

For measurement of very small areas or of a distant light source

- Pixels of a PDP or LCD
- Cold cathode tube
- Automobile lamps
- Signal lights







# **Evaluation applications**

Evaluation of the luminance and chromaticity of light sources

Evaluation of luminance and chromaticity uniformity

Contrast evaluation

γ-characteristic evaluation

Simple measurement of object colors (The optional white calibration plate is required.)



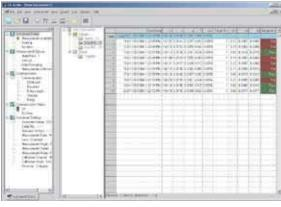
## Measuring distance and measuring area

(Unit: mm)

Widdodinig distance and moderning area												c. mini						
	Minimum measuring area		Maximum measuring area		Minimum measuring distance		Maximum measuring distance		Measuring area at 500 mm		Measuring area at 1000 mm							
(Measuring angle)	1°	0.2°	0.1°	1°	0.2°	0.1°	1°	0.2°	0.1°	1°	0.2°	0.1°	1°	0.2°	0.1°	1°	0.2°	0.1°
Without a Close-Up Lens	4.7	1.0	0.5	∞	∞	∞		296			∞		φ8.5	φ1.7	φ0.9	φ 17.7	φ3.6	φ1.8
Close-up lens No. 122	2.2	0.5	0.3	4.6	1.0	0.5		128			240		_	_	_	_	_	_
Close-up lens No. 107	0.8	0.2	0.1	1.1	0.3	0.2		43			52		_	_	_	_	_	_

# Data Management Software CS-S10w Standard (Standard accessory)

CS-S10w Standard Edition allows users to control the CS-200 with a PC to display the list of measured data or to transfer the data to spreadsheet software.



List display

#### <Functions common to Standard and Professional Editions>

Color space :  $L_v x y$ ,  $L_v u' v'$ ,  $L_v T \Delta u v$ 

XYZ, dominant wavelength

Mode selection: Normal mode

Object color mode

Instrument control: Average measurement

Interval measurement User calibration

Data management: Reading and saving files

Data management with

folders Data evaluation: Observer/Illuminant

settings

Statistics display for

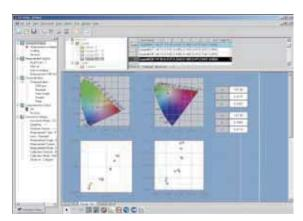
each folder

Box tolerance setting


# Data Management Software CS-S10w Professional (Optional accessory)

Interval and average measurements

In addition to the functions of Standard Edition, optional CS-S10w Professional Edition enables various data management, analysis and evaluation functions useful for R&D or quality control.



Template showing xy and u'v' chromaticity diagrams



Trend graph display

Data evaluation: Multiple-point

<Functions available only with Professional Edition>

Mode selection: Contrast mode

Data management: Creating, saving and

RGB mode

RGB & contrast mode

loading templates (customizable design/layouts for various graphs) Various graph displays

measurement, uniformity display, contrast display and polygon tolerance setting for display

evaluation

Other: Creating reports in

customizable screen

layouts



Multiple-point measurement

2 2 12 12 1	Tar bee	1.30	-	141.0	AH 2	Part S
Medi		36.35	11/6	W199-185	9.006	
44		雅丽	1000	A CHARLES	PARTY.	
710		36.11	11144	HUMAN	4000	
hille		How.	CHEKNE	NUMBER OF	N MARKET	
for the same			68	A9029	118	
	Freehold Cold	347.00	134	10101035	6 (8)4	
- 1	THE PERSON	380.0	104	5181.107	2.0%	
	THE THUT	140,70	13147	0.08(130)	N ISSN	
4	Distance Published	and the	1316	0.040.0304	0.000	

**Uniformity list** 

20, 100				
	17.0			
		the state of		illi
	1/12	- Seni		
			S.	
wool				
7				
No.			A Decision	
	V			

Pass/fail judgment using polygon tolerance (limit values) setting on a chromaticity diagram

### System requirements (common to Standard and Professional Editions)

•	· · · · · · · · · · · · · · · · · · ·
os	Windows®XP Professional 32-bit SP3, 64-bit SP2
	Windows®Vista Business 32-bit, 64-bit; Windows®7 Professional 32-bit, 64-bit
CPU	Pentium®III 600 MHz equivalent or higher
Memory	128 MB min. (256 MB or more recommended)
Hard disk	60 MB or more space required for installation
Display	1024 X 768, 256 colors or more
Other	CD-ROM drive. USB port

- Windows® is a trademark of Microsoft Corporation in the USA and other countries.
- Pentium® is a trademark of Intel Corporation in the USA and other countries.

### CS-200 specifications

Item	CS-200							
Measurement		accuring angle 10\						
	, , ,							
range	0.01 - 5,000,000 cd/m <sup>2</sup> (Measuring angle 0.2°) 0.01 - 20,000,000 cd/m <sup>2</sup> (Measuring angle 0.1°)							
Accuracy	150 cd/m <sup>2</sup> L <sub>v</sub> ± 2 % ±1digit	xy ± 0.002						
(Measuring angle 1°) *1	0.01-0.5 cd/m <sup>2</sup> $L_V \pm 0.02$ cd/m <sup>2</sup>	•						
(Standard Illuminant A;	0.5-1 cd/m <sup>2</sup> $L_v \pm 0.02$ cd/m <sup>2</sup>	•						
Temperature: 23 C±2 C,	1-10 cd/m <sup>2</sup> $L_v \pm 2 \% \pm 1$ digit	,						
Relative humidity: 65%	=======================================	,						
max.)								
Repeatability	Light source at 5000 cd/m <sup>2</sup> + color filter (R, G, B) $xy \pm 0.006$ 0.01-1 cd/m <sup>2</sup> $L_v$ 0.01 cd/m <sup>2</sup> +1digit (2 $\sigma$ /AUTO)							
	1-2 cd/m <sup>2</sup> $L_V 0.5 \% +1 digit$	•						
(Measuring angle 1°) *2 (Standard Illuminant A)		xy 0.002 (2σ/AUTO)						
(Standard IIIuminant A)	$2-4 \text{ cd/m}^2$ $L_V 0.5 \% + 1 \text{ digit}$ $4-8 \text{ cd/m}^2$ $L_V 0.5 \% + 1 \text{ digit}$	xy 0.001 (2σ/AUTO)						
		xy 0.0005 (2σ/AUTO)						
Management	8-200,000 cd/m <sup>2</sup> L <sub>V</sub> 0.1 % +1digit	xy 0.0004 (2σ/AUTO)						
Measurement	` *	tween approx. 1s and 60s)						
time	LTD.AUTO (Automatically set to							
	Super-FAST (approx. 0.5 sec/meas.) FA							
Management mathed	SLOW (approx. 3 sec/meas.) Su							
-	Spectral method, Grating + linear photo diode array   1°, 0.2°, 0.1° (switchable)							
Measuring angle Minimum	0.5 mm							
measuring area	0.1 mm (close up lens)							
Minimum	296 mm (Distance from front edge of metal lens barrel)							
measuring distance	255 mm (Sistanos nom nom ougo or motarions barron)							
Observer	2/10 degrees							
Color space	$L_v \times y$ , $L_v u' v'$ , $L_v T\Delta uv$ , XYZ, dom	inant wavelength						
Measurement	Vertical synchronization frequence							
synchronization		y						
setting range								
Interface	USB 1.1							
Power source	AC adapter or 4 AA-Size Batteries							
Battery life	Approx. 3 hours							
-	(continuous measurement / Fast i	mode / AA-size alkaline cells)						
Size	95 mm (W) x 127 mm (H) x 334 mi							
Weight	1.8 kg (without battery)	• •						
Operating temperature	0°C to 40°C, relative humidity 85%	tive humidity 85% or less (at 35°C) with no						
/humidity range	condensation							
Storage temperature	0°C to 45°C, relative humidity 85%	6 or less (at 35°C) with no						
/humidity range	condensation							

- \*1 23°C  $\pm$ 2°C L<sub>V</sub> = 0.01-10 cd/m<sup>2</sup>, SLOW, average of 30 measurements  $L_V = 10$  cd/m<sup>2</sup> and higher, SLOW, average of 10 measurements
- ★2 At 0.2° measuring angle, the amount of received light is approx. 1/25 of that for 1°. Therefore, the repeatability becomes the same as that for 1° with 25 times lower luminance. At 0.1° measuring angle, the amount of received light is approx. 1/100 of that for 1°. Therefore, the repeatability becomes the same as that for 1° with 100 times lower luminance.





Certificate No : LRQ 0960094/A Registration Date : March 3, 1995

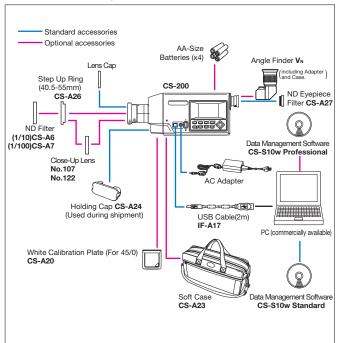
Certificate No : JQA-E-8002 Registration Date : March 12, 1997

#### **SAFETY PRECAUTIONS**

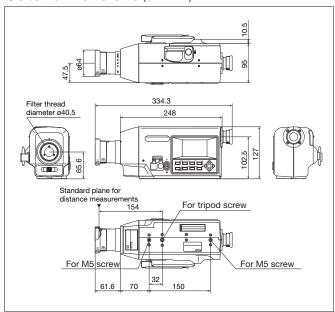


- For correct use and for your safety, be sure to read the instruction manual before using the instrument.
- Always connect the instrument to the specified power supply
- voltage. Improper connection may cause a fire or electric shock. Be sure to use the specified batteries. Using improper batteries may cause a fire or electric shock.

## System configuration



#### Outer dimensions (Unit: mm)



- Specifications are subject to change without notice.
- Some lamp control methods may make accurate measurements difficult. For details, please contact your nearest Konica Minolta sales office or dealer.

## **Customization service:**

In order to meet customer needs even more fully, Konica Minolta offers a customization service for modifying products currently being sold.

#### Main customization service for CS-200: Modification of measuring angle to 2

Customized products will have specifications (such as accuracy and repeatability) different from those of our normal products. Please ask your nearest Konica Minolta dealer for details.

KONICA MINOLTA OPTICS, INC. Konica Minolta Sensing Americas, Inc Konica Minolta Sensing Europe B.V.

Konica Minolta (CHINA) Investment Ltd.

Osaka, Japan
New Jersey, U.S.A.
European Headquarter /BENELUX
German Office
München, Germany
French Office
UK Office
UK Office
UK Office
USA), 201-236-4300 (outside USA)
Nieuwegein, Netherlands
Phone: +31(0)30 248-1193
Phone: +49(0)89 4357 156 0
Phone: +33(0)1 80 11 10 70
Phone: +33(0)1 80 11 10 70
Phone: +33(0)1 80 11 10 70
Phone: +44(0)1925 467300
Phone: +44(0)1925 711143
Phone: +44(0)1925 467300
Phone: +44(0)1925 711143
Phone: +44(0)1925 71540
Phone: +4

Konica Minolta Sensing Singapore Pte Ltd.

Konica Minolta Optics, Inc. Korea
Konica Minolta Optics, Inc. Korea
Konica Minolta Optics, Inc.
Thailand Representative Office Bangkok, Thailand
Addresses and telephone/fax numbers are subject to change without notice. For the latest contact information, please refer to the KONICA MINOLTA OPTICS Worldwide Offices web page:

| Filone: +66-(0)27-6344 9942 | Fax: +66-(0)27-6344 9942